

VOL. 101, 2023

Guest Editors: Paolo Ciambelli, Luca Di Palma Copyright © 2023, AIDIC Servizi S.r.l. ISBN 979-12-81206-00-7; ISSN 2283-9216



DOI: 10.3303/CET23101037

# Emission of Nanoparticles in the Nanotextile Industry

Marek Nechvátal<sup>a,b,\*</sup>, Karel Klouda<sup>a,b</sup>, Hana Kubátová<sup>c</sup>, Petra Roupcová<sup>a,b</sup>, Kateřina Bátrlová<sup>b</sup>

<sup>a</sup>VSB- Technical University of Ostrava, Lumirova 630/17, Ostrava, Czech republic, EU

We consider nanostructures, i.e. particles and structures with dimensions between 1 nm and 100 nm, to be the basic building blocks of nanomaterials. Nanoparticles are a common part of the environment (erosion, forest fire emissions, decomposition of substances, volcanic gases, etc.). However, human activity can significantly contribute to the amount of nanoparticles created. Nanoparticles are purposefully produced by new technologies (nanotechnology), but at the same time they are unintentionally created in industry (steel mills, ironworks, mining of raw materials, ceramic industry, etc.) and transport.

In operations where nanoparticles are produced, employees are primarily at risk of inhaling them. Inhaled air containing particles is filtered in the respiratory system. Absorption of nanoparticles depends on their physicochemical properties. Compared to other materials that enter the body, nanomaterials have an exceptional ability to migrate in the living body, which increases their impact on human health.

Measurements for a given type of textile production are published on this topic. The procedure for our measurement of the concentration of nanoparticles (10-700 nm) and their mean diameters can be called a "field". The aim of these measurements in real situations was to prove the quality of applied technologies in the production of non-woven textiles.

Keywords: Nanosafety, Air pollution, Occupational health and safety.

## 1. Introduction

Nanotechnology is being incorporated into the textile fiber industry for its unique and valuable properties (Shah et al., 2022). The new properties have significantly improved the functionality and performance characteristics of textile and fiber materials (Karst and Yang, 2006). Based on its numerous advantages, nanotextile technology is increasingly used in various interrelated fields, including medical garments, geotextiles, or fire and water resistant textiles (Brown and Stevens, 2007).

Exposure to engineered nanomaterials has been linked to several health effects including carcinogenicity and genotoxicity (Johnston et al., 2020). Nanoparticles are the smallest and most easily penetrate into the inner human environment. This is why nanosafety is so important in the textile industry. Obtaining data on emissions and concentrations of nanomaterials of nanotextiles is extremely important (Saleem and Zaidi, 2020).

Current emission regulations do not take into account the number of nanoparticles or the type produced by the technology in the nanotextile industry. Due to the potential health effects of nanoparticles on human health, exposure to this source of air pollution should be minimal.

#### 2. Material and methods

The Testo DiSC mini 133 device was used for all measurements - measuring range 10-700 nm. The diffusion size classifier (DiSCmini) is a relatively simple and robust instrument that can measure with a high time resolution of 1s. The device is based on charging and current detection, there is no working fluid as in CPC.

<sup>&</sup>lt;sup>b</sup>Occupational Safety Research Institute, Prague, Czech Republic, EU

<sup>°</sup>State Office for Nuclear Safety, Senovazne namesti 9, Prague, Czech Republic, EU nechvatal@vubp-praha.cz

The measurement of nanoparticle emissions in the indoor environment in the nanotextile industry was carried out at several workplaces in the Czech Republic (Fig. 1, 2, 3). The main source of nanoparticles was identified from the measured results of nanoparticle concentrations (ISO/TR 27 628, 2007).

The evaluation of risks associated with the action of nanoparticles was performed according to a certified methodology for the provision of personal protective equipment in an environment with a risk of nanoparticles (Senčík et al., 2016).

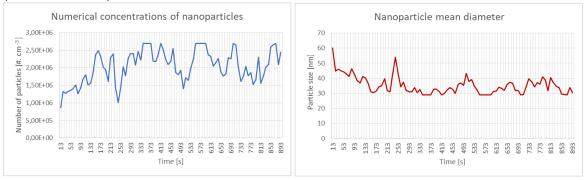


Figure 1: Nanoparticle emission measurement in Ecotextil factory, 30 January 2023.

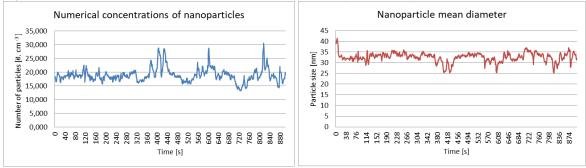


Figure 2: Nanoparticle emission measurement in Pardam factory, 7 September 2020.

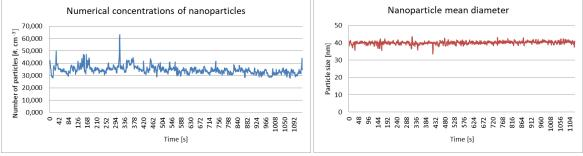


Figure 3: Nanoparticle emission measurement in SPUR factory, 8 October 2020.

### 3. Results

The expected exposure time when working in this environment (interior - factory hall) is over 6 hour / day, resp. over 30 hours per week (category 4). As these are man-made nanoparticles, their emissions are classified as the second worst hazard group (IV).

Based on the determination of the exposure time and classification into hazard groups, we evaluated the risks associated with the action of nanoparticles. The risk has a value of 3. This means that a negative impact on human health by nanoparticles can be expected. The risk of potential negative health effects associated with the action of nanoparticles can be perceived as unacceptable, Table 1. It is always recommended to use respiratory protection at work.

The expected exposure time when working in this environment (interior - laboratory room) is from 1 to 3 hours per day, or from 5 to 15 hours per week (category 2). As these are man-made nanoparticles, their emissions are classified in the second worst danger group (IV).

Based on the determination of the exposure time and classification into hazard groups, we evaluated the risks associated with the action of nanoparticles. The risk has a value of 2. This means that a negative impact on the employee's health due to exposure to nanoparticles cannot be ruled out. The risk of potential negative health

effects associated with exposure to nanoparticles on employees can be perceived as conditionally acceptable, Table 1. It is recommended to use respiratory protection at work.

Table 1: Nanoparticle emission measurement in the indoor environment - assessment of risks (AVG – average, CP – closed technology, GV – general ventilation, LE – laboratory equipment, LEV – local exhaust ventilation, MP – mass production, OP – open technology, PA 6 – extruded polyamide (nylon), PL – product lines for industrial use, PP – polypropylene, PU – polyurethane, PVB – polyvinyl butyral, PVDF – polyvinylidene fluoride, SSP – small scale production, TM – trade mark)

Name and type		Processe fd plastic	Place	n	ctio Exp size,e ation cate	oosur Dange timer group egory	ont risk associated with the	sparticles [ I cm <sup>-3</sup> ] (AV0 e of	#.e size
							es		
Ecotextil, factory	OP, meltblown	PP	Horňátky (CZ), Hal A		PL,4	IV	3	2.043,062	35
Pardam, factory	OP, electrospinning	PA 6	Roudnic e nac Labem (CZ), Hal	dGV	PL,4	IV	3	18,915	33
Spur, factory	OP, electrospinning	PVDF	Zlín (CZ) Main hall	,MP,	PL,4	IV	3	34,491	40
Nanomedical, factory		PVDF	Prague (CZ), Ha		PL,4	IV	3	5,700	50
Hydrodynamic s The Czec	ofCP, electrospinning	PVB	Prague (CZ), Room	SSP, LEV	LE,2	IV	2	6,399	46
Technical	CP, ofelectrospinning	PA 6	Liberec (CZ), Room	SSP, LEV	LE,2	IV	2	3,102	59
•	ofCP, electrospraying	PU	Prague (CZ), Room	SSP, LEV	LE,2	IV	2	12,428	28

The expected exposure time when working in this environment (interior - factory hall A) is over 6 hour / day, resp. over 30 hours per week (category 4). As these are man-made nanoparticles, their emissions are classified as the second worst hazard group (IV).

Based on the determination of the exposure time and classification into hazard groups, we evaluated the risks associated with the action of nanoparticles. The risk has a value of 3. This means that a negative impact on human health by nanoparticles can be expected. The risk of potential negative health effects associated with the action of nanoparticles can be perceived as unacceptable, Table 2. It is always recommended to use respiratory protection at work.

The expected exposure time when working in this environment (interior - factory hall B, C, D) is from 1 to 3 hours per day, or from 5 to 15 hours per week (category 2). As these are man-made nanoparticles, their emissions are classified in the second worst danger group (IV).

Based on the determination of the exposure time and classification into hazard groups, we evaluated the risks associated with the action of nanoparticles. The risk has a value of 2. This means that a negative impact on the employee's health due to exposure to nanoparticles cannot be ruled out. The risk of potential negative health effects associated with exposure to nanoparticles on employees can be perceived as conditionally acceptable, Table 2. It is recommended to use respiratory protection at work.

Table 2: Nanoparticle emission measurement in the indoor environment - assessment of risks (AVG – average, GV – general ventilation, MP – mass production, OP – open technology, PL – product lines for industrial use, PP – polypropylene)

eTechnology,		,								
	ofd plastic					• .				
production				ation o	category			- '	,	
									(AVG)	
		es								
							•	articl		
					_					
OP, meltblown	PP			PL,	4	IV	3	1.130,027	50	
		. •	•							
		-	)							
OD	DD		MD	ы	4	D. /	0	4 400 007	<b>50</b>	
OP, meitblown	PP			PL,	4	IV	3	1.100,627	52	
			, GV							
OD molthlaum	DD	•	MD	DI.	4	IV /	2	2.042.062	25	
OP, meilbiown	PP		,	PL,	+	IV	3	2.043,062	35	
		_								
OP molthlown	DD			DI /	1	IV	2	247 962	56	
OF, ITIEILDIOWIT	FF			Г 🗀 , -	+	IV	3	347,003	50	
			_							
			5							
OP melthlown	PP	•		4	2	IV	2	13 039	41	
Or , monolown			, ,	-	_	1 V	_	10,000	71	
		. ,	n							
		,								
		-								
OP. meltblown	PP		MP.	PL.2	2	IV	2	37.998	62	
- ,	-	, 0	GV	,-		-	-	,		
OP, meltblown	PP	Hall D, 4	MP,	PL,2	2	IV	2	28,237	37	
•		,	GV <sup>′</sup>	,				•		
	OP, meltblown OP, meltblown OP, meltblown OP, meltblown OP, meltblown OP, meltblown	principle ofd plastic	OP, meltblown PP  OP, meltblown PP  Hall A pigment dispense r, 1  OP, meltblown PP  Hall A extruder 1  OP, meltblown PP  Hall A Discharge e head, or head, or head;  OP, meltblown PP  OP, meltblown PP  Hall A movement across the entire area, 5  OP, meltblown PP  Hall B empty hall, ne production, Pl dismantled, 4  OP, meltblown PP  Hall C, 5	principle ofd plastic production  OP, meltblown PP  Hall A -MP, pigment GV dispense r, 1  OP, meltblown PP  Hall A -MP, extruder, GV 1  OP, meltblown PP  Hall A -MP, Discharg GV e head, 1  OP, meltblown PP  Hall A -MP, moveme GV nt across the entire area, 5  OP, meltblown PP  OP, meltblown PP  Hall B, -, - empty hall, no productio n, PL dismantl ed, 4  OP, meltblown PP  Hall C, 5 MP, GV  OP, meltblown PP  Hall D, 4 MP,	principle ofd plastic production of ventilation of employe es  OP, meltblown PP Hall A -MP, PL, pigment GV dispense r, 1  OP, meltblown PP Hall A -MP, PL, extruder, GV 1  OP, meltblown PP Hall A -MP, PL, objection of the pigment GV dispense r, 1  OP, meltblown PP Hall A -MP, PL, objection of the pigment GV objection	principle ofd plastic number n size,e time of ventilation category employe es  OP, meltblown PP Hall A -MP, PL,4 pigment GV dispense r, 1  OP, meltblown PP Hall A -MP, PL,4 extruder, GV 1  OP, meltblown PP Hall A -MP, PL,4 Discharg GV e head, 1  OP, meltblown PP Hall A -MP, PL,4 moveme GV nt across the entire area, 5  OP, meltblown PP Hall B, -, - 2 empty hall, no productio n, PL dismantl ed, 4  OP, meltblown PP Hall C, 5 MP, PL,2 GV  OP, meltblown PP Hall D, 4 MP, PL,2	principle ofd plastic number n size,e timer group of ventilation category employe es  OP, meltblown PP Hall A -MP, PL,4 IV pigment GV dispense r, 1 OP, meltblown PP Hall A -MP, PL,4 IV extruder, GV 1 OP, meltblown PP Hall A -MP, PL,4 IV Discharg GV e head, 1 OP, meltblown PP Hall A -MP, PL,4 IV moveme GV nt across the entire area, 5 OP, meltblown PP Hall B, -, - 2 IV empty hall, no productio n, PL dismantl ed, 4 OP, meltblown PP Hall C, 5 MP, PL,2 IV GV OP, meltblown PP Hall D, 4 MP, PL,2 IV	principle ofd plastic of ventilation category employe es associon nanop es  OP, meltblown PP Hall A -MP, PL,4 IV 3 pigment GV dispense r, 1  OP, meltblown PP Hall A -MP, PL,4 IV 3 extruder, GV 1  OP, meltblown PP Hall A -MP, PL,4 IV 3 Discharg GV e head, 1  OP, meltblown PP Hall A -MP, PL,4 IV 3 moveme GV nt across the entire area, 5  OP, meltblown PP Hall B, -, - 2 IV 2 empty hall, no productio n, PL dismantl ed, 4  OP, meltblown PP Hall C, 5 MP, PL,2 IV 2  GV  OP, meltblown PP Hall C, 5 MP, PL,2 IV 2  GV  OP, meltblown PP Hall D, 4 MP, PL,2 IV 2	principle ofd plastic production of ventilation category employe es control of ventilation category with the action of nanoparticles.  OP, meltblown PP Hall A -MP, PL,4 IV 3 1.130,027 pigment GV dispense r, 1  OP, meltblown PP Hall A -MP, PL,4 IV 3 1.100,627 extruder, GV 1  OP, meltblown PP Hall A -MP, PL,4 IV 3 2.043,062 Discharg GV e head, 1  OP, meltblown PP Hall A -MP, PL,4 IV 3 347,863 moveme GV nt across the entire area, 5  OP, meltblown PP Hall B, -, - 2 IV 2 13,039 empty hall, no productio n, PL dismantl ed, 4  OP, meltblown PP Hall C, 5 MP, PL,2 IV 2 37,998 GV  OP, meltblown PP Hall D, 4 MP, PL,2 IV 2 28,237	

The expected exposure time when working in this environment (interior - laboratory room A) is from 1 to 3 hours per day, or from 5 to 15 hours per week (category 2). As these are man-made nanoparticles, their emissions are classified in the second worst danger group (IV).

Based on the determination of the exposure time and classification into hazard groups, we evaluated the risks associated with the action of nanoparticles. The risk has a value of 2. This means that a negative impact on the employee's health due to exposure to nanoparticles cannot be ruled out. The risk of potential negative health effects associated with exposure to nanoparticles on employees can be perceived as conditionally acceptable, Table 3. It is recommended to use respiratory protection at work.

The expected exposure time when working in this environment (interior - laboratory room B) is up to 1 hour / day, resp. up to 5 hours per week (category 1). As these are man-made nanoparticles, their emissions are classified in the second worst danger group (IV).

Based on the determination of the exposure time and classification into hazard groups, we evaluated the risks associated with the action of nanoparticles. The risk has a value of 2. This means that a negative impact on the employee's health due to exposure to nanoparticles cannot be ruled out. The risk of potential negative health

effects associated with exposure to nanoparticles on employees can be perceived as conditionally acceptable, Table 3. It is recommended to use respiratory protection at work.

Table 3: Nanoparticle emission measurement in the indoor environment - assessment of risks (AVG – average, CP – closed technology, LE – laboratory equipment, LEV – local exhaust ventilation, PA 6 – extruded polyamide (nylon), SSP – small scale production)

Name and ty	peTechnology, principle production	Processe ofd plastic	number	n	ctio Exp size,e ation cate	timer group	ont	sme Number risksparticles ated cm <sup>-3</sup> ] (A\ the of articl	[#.e size
Technical University Liberec, experimental laboratory	CP, ofelectrospinnin	PA 6 g	Room A - moveme nt across the entire area, 1	LEV	LE,2	IV	2	2,829	67
Technical University Liberec, experimental laboratory	CP, ofelectrospinnin	PA 6 g	Room A -	LEV	LE,2	IV	2	2,600	66
Technical University Liberec, experimental laboratory	CP, ofelectrospinnin	PA 6 g	Room A - desk, 1		LE,2	IV	2	3,391	57
Technical University Liberec, experimental laboratory	CP, ofelectrospinnin	PA 6 g	Room A - corridor, 1		LE,2	IV	2	3,102	59
Technical University Liberec, experimenta laboratory	CP, ofelectrospinnin	PA 6 g	Room B - hood, 1		LE,1	IV	2	698	42
Technical University Liberec, experimental laboratory	CP, ofelectrospinnin	PA 6 g	Room B - moveme nt across the entire area, 8	LEV	LE,1	IV	2	1,033	54

#### 4. Discussion

We focused on nanotextile producers - factories and laboratories. The source of nanoparticles is processed plastics (Table 1). It would be ideal to measure the emission of nanoparticles in several tens to hundreds of nanotextile enterprises, but there are not that many in the Czech Republic.

The priority is to eliminate or reduce exposure to nanoparticles in workplaces, using engineering control systems such as: containment, local exhaust ventilation and general ventilation (Aitken et al., 2004). The best way to protect yourself is to seal off the sources of the nanoparticles. If this is not possible, a local exhaust ventilation with different types of hoods depending on the process requirements can be used. Local ventilation must be supported by general ventilation systems. The effective performance of ventilation systems depends to a large extent on their appropriate use and maintenance. The measurements prove that the situation in the laboratory environment and in the factory is different. Laboratories have closed technologies and powerful hoods, while nanotextile factories have open technologies and general ventilation. The performance parameters of the ventilation and its maintenance were not evaluated.

Employees in the nanotechnology industry did not have any individual respiratory protection at work. This is precisely why protecting the health of employees when working in the nanotextile industry is very important, as exposure to engineered nanomaterials from textile materials could happen by means of several pathways: inhalation, skin absorption and ingestion (Alanezi, 2018). The easiest way to receive artificial nanoparticles is the respiratory tract. Since engineered nanoparticles are smaller than 100 nm (Table 1, 2, 3), these materials can smoothly penetrate cells (Aryal et al., 2019), the smaller the nanoparticle, the higher the potential health risk (ISO TR 27628, 2007). Thus, the main problem for employees in the nanotextile industry during exposure to nanoparticles from textiles is their inhalation.

If the risk is 2 or 3, measures should be taken to minimize the negative impact of nanoparticles on human health. This can be achieved through technical and organizational measures. Alternatively, with the help of individual measures, or with the help of personal protective equipment, here respiratory protection equipment.

Risk minimization should always be considered in the case of the danger of nanoparticles, which are listed in the certified methodology for providing personal protective work equipment in environments with a risk of nanoparticles (Senčík et al., 2016). In these cases, it is always recommended to use protective respiratory equipment. In the case of extreme exposure to nanoparticles, it is recommended to prioritize the protection of employees by technical means, or using collective protection.

In the event that the risk is marked 3 or 2 and is associated with the action of nanoparticles, it is advisable to address other possibilities of penetration of nanoparticles into the body and to consider, for example, suitable eye and skin protection (Senčík et al., 2016).

#### 5. Conclusions

The concentration of nanoparticles in nanotextile operations is relatively high, as the risk assessment reaches medium and high values.

To minimize risks, it is best to implement technical and organizational measures. Alternatively, mitigate them with individual measures.

#### **Acknowledgments**

This result was financially supported by the institutional support for the long-term conceptual development of the research organization for the years 2018-2022 and is part of the research task Measurement and evaluation of the working atmosphere in the nanotechnology industry, solved by the Occupational Safety Research Institute in 2022.

## References

- Aitken, R.J., Creely, K.S., Tran, C.L., 2004, Nanoparticles: an occupational hygiene review, Health and Safety Executive Research Report, 274.
- Alanezi, A.M., 2018, Impact of pollution generated by the textile industry on health and environment, J. Univ. Stud. Incl. Res, 2, 160-176.
- Aryal, S., Park, H., Leary, J.F., Key, J., 2019, Top-down fabrication-based nano/microparticles for molecular imaging and drug delivery, International journal of nanomedicine, 6631-6644.
- Brown P., Stevens, K., 2007. Nanofibers and nanotechnology in textiles. Woodhead Publishing Limited, Cambridge.
- ISO TR 27628, 2007. Nanotechnologies Workplace atmosphere-ultrafine, nanoparticle and nano-structured aerosols-inhalation exposure characterization and assessment, ISO, Geneva.
- Johnston L.J., Gonzalez-Rojano N., Wilkinson K.J., Xing B., 2020. Key challenges for evaluation of the safety of engineered nanomaterials, NanoImpact, 18, 100219.
- Karst D., Yang Y., 2006. Potential Advantages and Risks of Nanotechnology for Textiles. AATCC review, 6,3, 44-48.
- Saleem H., Zaidi, S.J., 2020. Sustainable use of nanomaterials in textiles and their environmental impact, Materials, 13,22, 5134.
- Senčík J., Nechvátal M., Klouda K., Škréta K., Böswartová J., Frišhansová L., 2016, Certified methodology for providing personal protective equipment in an environment with a risk of nanoparticles, Occupational Safety Research Institute, Prague, CZ. (in Czech)
- Shah M.A., Pirzada B.M., Price G., Shibiru A.L., Qurashi A., 2022, Applications of nanotechnology in smart textile industry: A critical review, Journal of Advanced Research, 38, 55-75.